

- MODEL — 55 L

Pressure Relief Valve







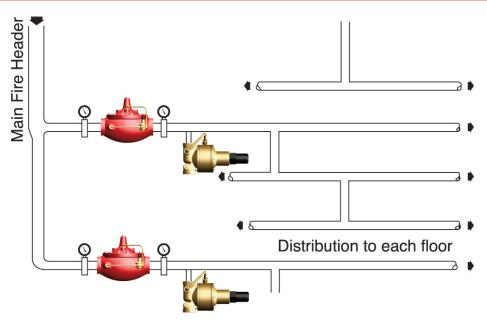
- UL Listed
- Factory Mutual Approved
- Direct Acting Precise Pressure Control
- · Positive Dependable Opening
- · Drip Tight Closure
- No Packing Glands or Stuffing Boxes
- · Sensitive to Small Pressure Variations

The Cla-Val Model 55L **(UL Listed, FM approved)** Pressure Relief Valve is a direct-acting, spring loaded, diaphragm type relief valve. The valve may be installed in any position and will open and close within very close pressure limits.

The Model 55L is normally held closed by the force of the compression spring above the diaphragm. When the controlling pressure applied under the diaphragm exceeds the spring setting, the disc is lifted off its seat, permitting flow through the control. When control pressure drops below the spring setting, the spring forces the control back to its normally closed position. The controlling pressure is applied to the chamber beneath the diaphragm through an external tube on the 55L.

Pressure adjustment is simply a matter of turning the adjusting screw to vary the spring load on the diaphragm. The 55L is available in three pressure ranges; 0 to 75 psi, 20 to 175 psi, 100 to 300 psi. To prevent tampering, the adjustment cap can be wire sealed by using the lock wire holes provided in the cap and cover.

Note: Also Available in Seawater Service Material



Typical Application

Fire Protection System Service

Using the Model 55L in a fire protection system or other closed type system, prevents pressure build-up whenever line pressure exceeds the setting of the spring. The valve will relieve excess pressure to atmosphere preventing damage to the distribution network.

55L Specifications

Size 1/2" & 3/4" (15 mm & 20 mm) Threaded **Temperature Range** Water, Air: to 180°F (82°C) Max.

Materials

Body & Cover: Low Lead Bronze UNS 87850

Stainless Steel ASTM A743-CF-16Fa

Trim: Brass & Stainless Steel 303 Rubber: Buna-N® Synthetic Rubber

UL Listed 55L Range psi	Approximate Increase for Each Clockwise Turn of Adjusting Screw		
20 to 175	28.0 psi		

FM Approved 55L Range psi	Approximate Increase for Each Clockwise Turn of Adjusting Screw		
0 to 75	8.5 psi		
20 to 200	28.0 psi		
100 to 300	18.0 psi		

Pressure Ratings Cast Bronze 400 psi Max.

Stainless Steel 400 psi Max.

Other Materials Available on special order

Adjustment Ranges 0 to 75 psi

> 20 to 200 psi 100 to 300 psi

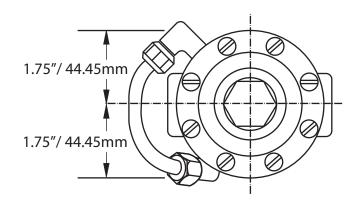
Flow Loss Chart (Full Open Valve)

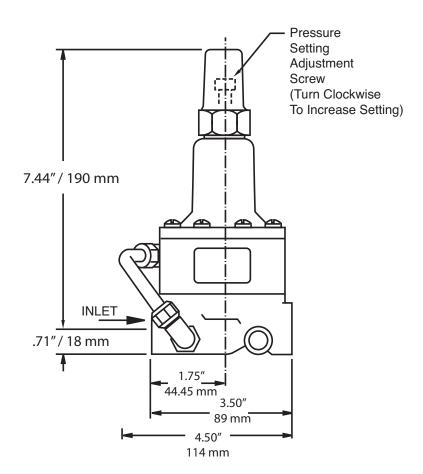
	C _V Factor	Flow of Water - Gallons Per Minute				
		5	10	16	20	30
		Flow of Water - Liters Per Second				
		.32	.64	1.00	1.26	1.89
1/2"	6.00	0.7	2.7	6	11	
15mm	1.44	.04	.17	.39	.69	
3/4"	8.50	0.3	1.4	3.1	5.5	12.2
20mm	2.04	.02	.09	.20	.35	.77

When Ordering, Please Specify

- 1. Catalog No. 55L
- Valve Size
- Adjustment Range Desired 3.
- **Optional Materials**

55L Basic Valve Dimensions (inches & mm)





0 to 75 and 20 to 175 psi design

CLA-VAL

1701 Placentia Avenue • Costa Mesa CA 92627

800-942-6326 • Fax: 949-548-5441 • Web Site: cla-val.com • E-mail: info@cla-val.com



CLA-VAL CANADA 4687 Christie Drive

Beamsville, Ontario Canada L0R 1B4 905-563-4963 Phone: 905-563-4040 E-mail sales@cla-val.ca

CLA-VAL EUROPE Chemin des Mésanges 1 CH-1032 Romanel/

Lausanne, Switzerland Phone: 41-21-643-15-55 41-21-643-15-50 E-mail: cla-val@cla-val.ch CLA-VAL UK

Dainton House, Goods Station Road Tunbridge Wells Kent TN1 2 DH England Phone: 44-1892-514-400

44-1892-543-423 E-mail: info@cla-val.co.uk

CLA-VAL FRANCE Porte du Grand Lyon 1 ZAC du Champ du Périer France - 01700 Neyron Phone: 33-4-72-25-92-93 Fax: 33-4-72-25-04-17 E-mail: cla-val@cla-val.fr

CLA-VAL PACIFIC 45 Kennaway Road Woolston, Christchurch, 8023 New Zealand Phone: 64-39644860 www.cla-valpacific.com E-mail: info@cla-valpacific.com